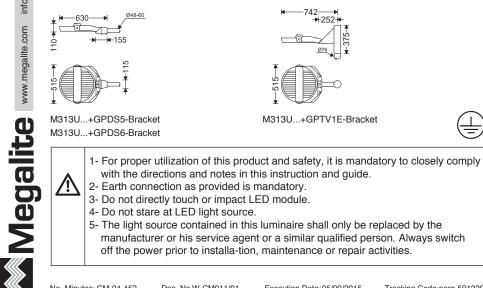


7002016110

www.megalite.com info@megalite.com

Instruction for installation and utilization of **SATURN** luminaire

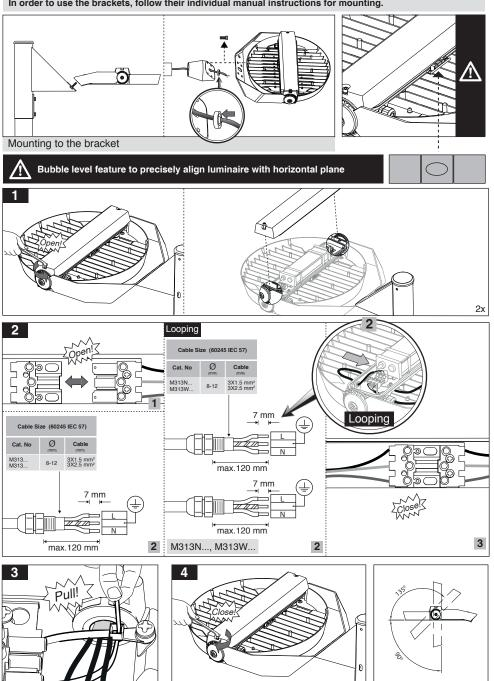
In order to use the brackets, follow their individual manual instructions for mounting.

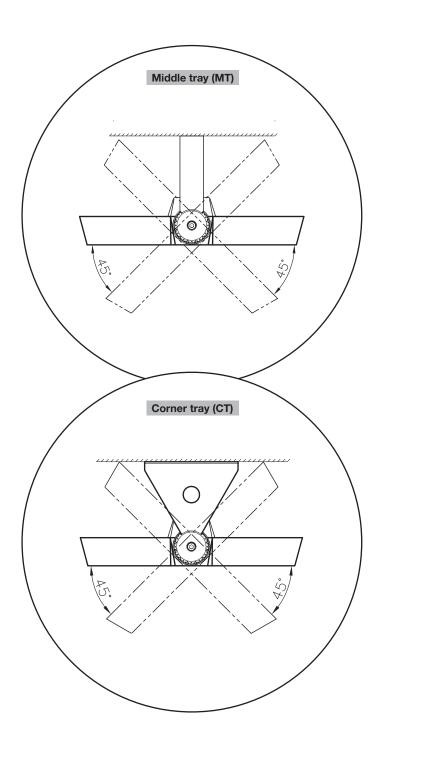


- 4- Do not stare at LED light source.

5- The light source contained in this luminaire shall only be replaced by the manufacturer or his service agent or a similar qualified person. Always switch off the power prior to installa-tion, maintenance or repair activities.

(<u>+</u>)





EN

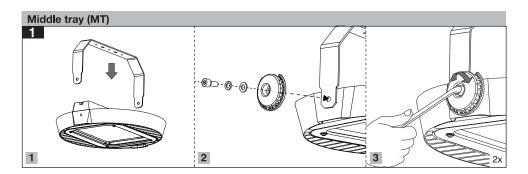
7002019507

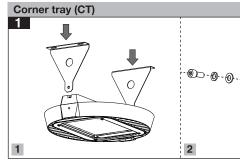
www.megalite.com info@megalite.com

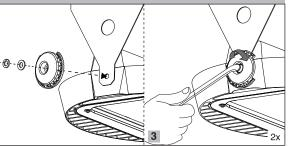
Megalite

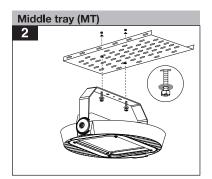
 \wedge

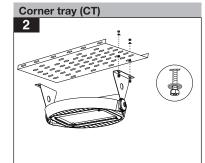
For proper utilization of this product and safety, it is mandatory to closely comply with the directions and notes in this instruction and guide.
Earth connection as provided is mandatory.
Do not directly touch or impact LED module.
Do not stare at LED light source.

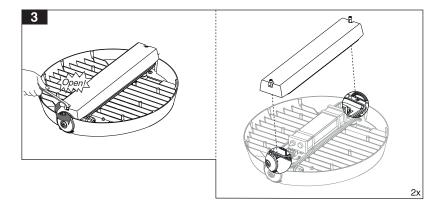


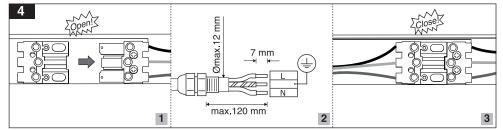


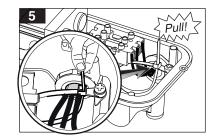


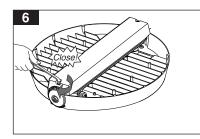






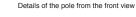


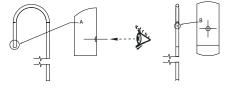




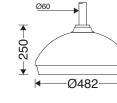


EN SATURN LED mounting vertically to the pole instruction for installation and utilization



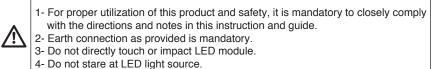




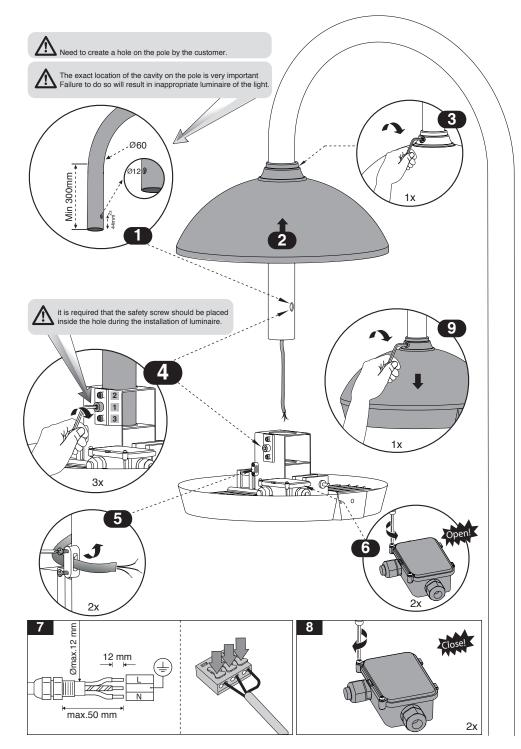


<u>,</u>

M313UV...







7002020408



EN SATURN mounting horizontally to the pole instruction for installation and utilization

