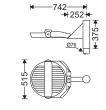


M313U...+GPDS5-Bracket M313U...+GPDS6-Bracket

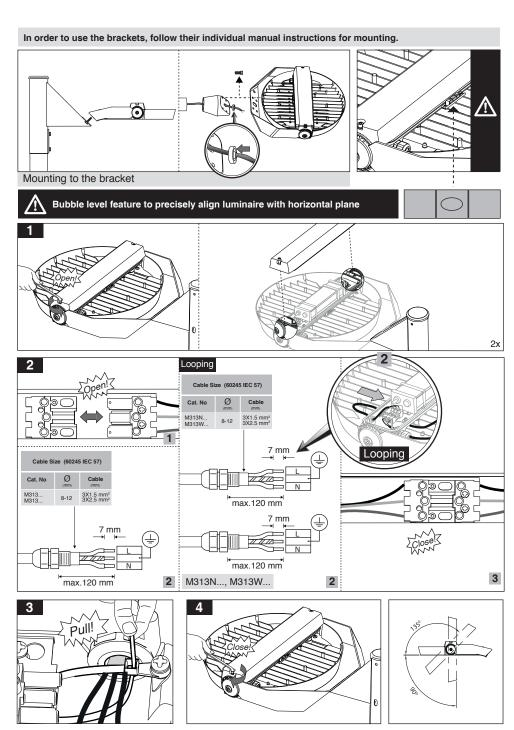


M313U...+GPTV1E-Bracket





- 1- For proper utilization of this product and safety, it is mandatory to closely comply with the directions and notes in this instruction and guide.
- 2- Earth connection as provided is mandatory.3- Do not directly touch or impact LED module.
- 4- Do not stare at LED light source.
- 5- The light source contained in this luminaire shall only be replaced by the manufacturer or his service agent or a similar qualified person. Always switch off the power prior to installa-tion, maintenance or repair activities.



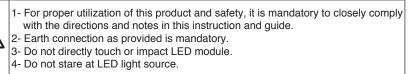


SATURN LED Instruction for Installation and Utilization for Tunnels

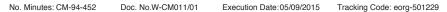
Megalite

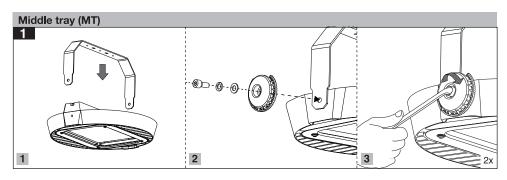


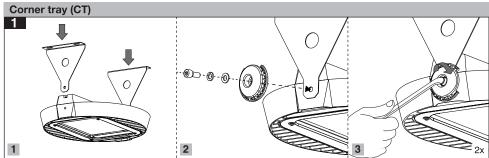


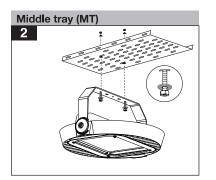


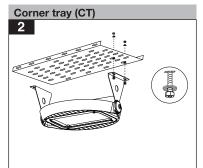


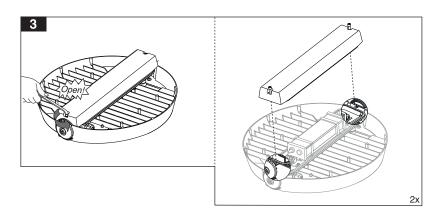


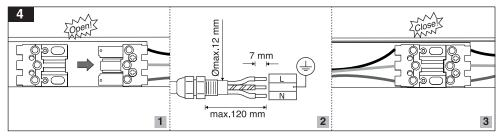


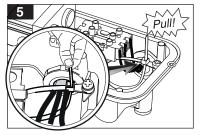


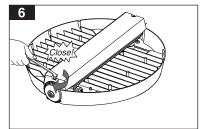




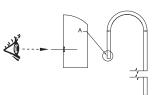


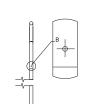


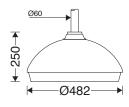




Details of the pole from the front view







M313UV...



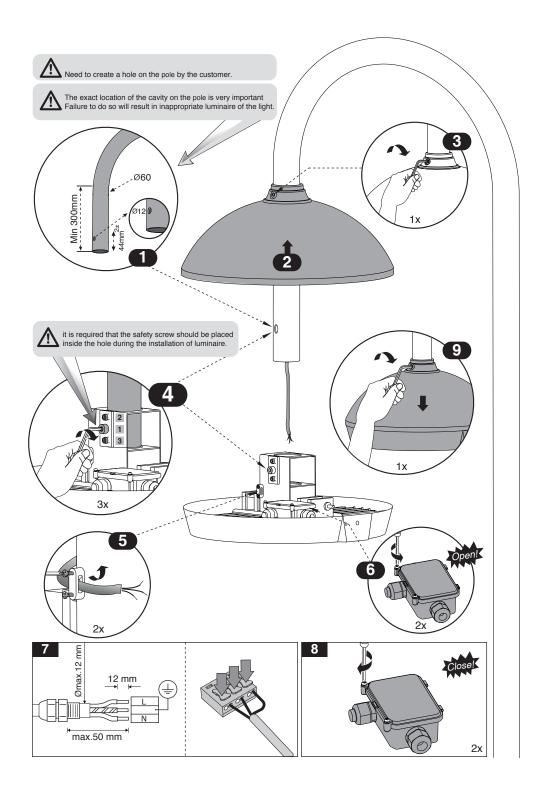
Be careful where the cavity is created on the pole.

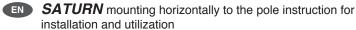


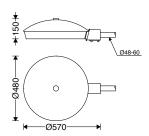


- 1- For proper utilization of this product and safety, it is mandatory to closely comply with the directions and notes in this instruction and guide.
- 2- Earth connection as provided is mandatory.3- Do not directly touch or impact LED module.
- 4- Do not stare at LED light source.















- 1- For proper utilization of this product and safety, it is mandatory to closely comply with the directions and notes in this instruction and guide.
- 2- Earth connection as provided is mandatory.
 3- Do not directly touch or impact LED module.
- 4- Do not stare at LED light source.





Tracking Code: eorg-501229

