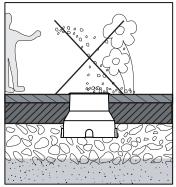
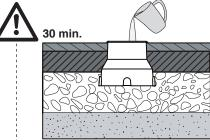


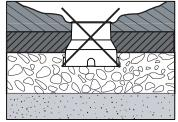
Never install the fittings in case of rain, fog or high humidity.



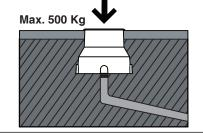
The luminaire surface should not be covered with soil or chemical elements (such as fertilizers, herbicides, lime, etc.)



Before installing the luminaire, fill installation housing with water to make sure it disappears completely within 30 minutes.



The installation location of the luminaire should not be in a sunken space.



Instruction for Installation and Utilization of INTRALUX Walk-over In-ground Luminaire

7002025202

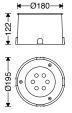
info@megalite.com

www.megalite.com





■Ø120 **■**



M319ED18...



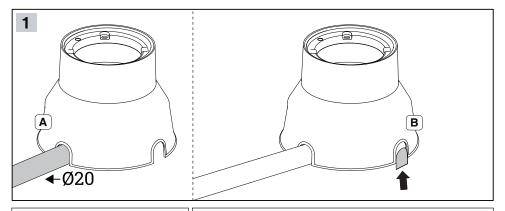
During installation, to prevent from any damage to the body, do not remove the luminaire from the protective nylon until the final step.



- 1- For proper utilization of this product and safety, it is mandatory to closely comply with the directions and notes in this instruction and guide.
- 2- Earth connection as provided is mandatory.
- 3- Do not directly touch or impact LED module.
- 4- Do not stare at LED light source.
- 5- The light source contained in this luminaire shall only be replaced by the manufacturer or his service agent or a similar qualified person. Always switch off the power prior to installa-tion, maintenance or repair activities.

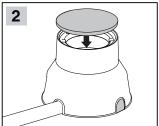


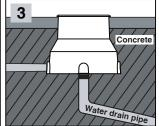
No. Minutes: CM-94-452 Doc. No.W-CM011/01 Execution Date:05/09/2015 Tracking Code: eorg:1403-6281

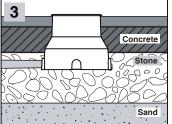


Cable protection pipe positioning.

Unused openings must be covered with provided caps.







Cover installation housing with provided cap; before filling in the cut-out.

A proper drainage system must be created before installation

