

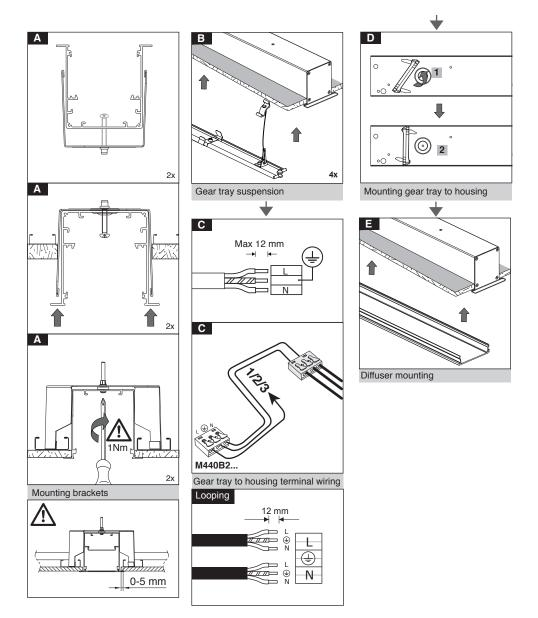
2- Earth connection as provided is mandatory.

3- Do not directly touch or impact LED module.4- Do not stare at LED light source.





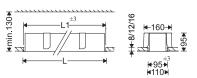


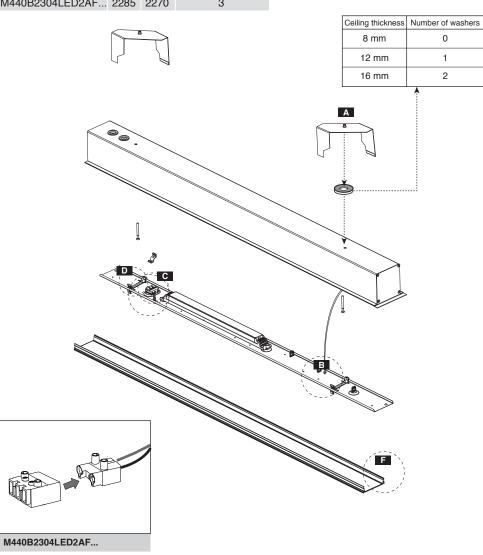






Cat. No.	L	L1	Number of installation bracket
M440B601LED2AF	600	583	2
M440B902LED2AF	880	863	2
M440B1152LED2AF	1160	1143	2
M440B1453LED2AF	1445	1428	2
M440B1703LED2AF	1725	1710	3
M440B2004LED2AF	2005	1988	3
M440B2304LED2AF	2285	2270	3

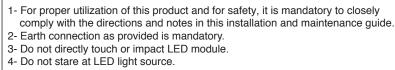





Double adhesive foam







Megalite www.megalite.com info@megalite.com



- 1- Recessed wall and ceiling recessed mounting methods are
- 2- Use double adhesive foam behind the gear tray while mounting the luminaire against the wall as illustrated.

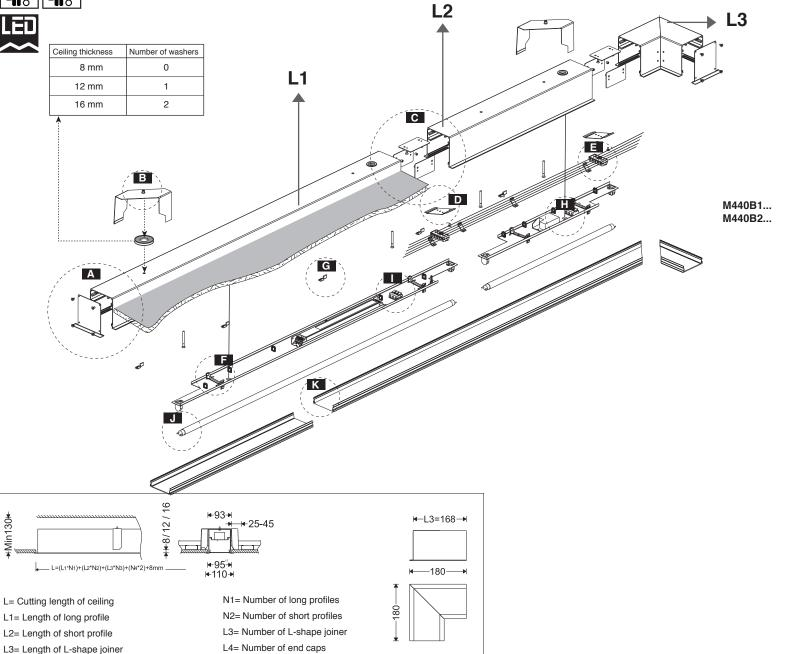




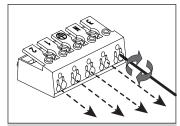




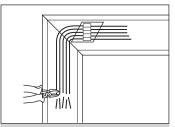




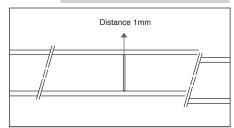
Attention!



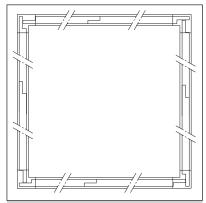
Dispart the wires from the last terminal at the end



Cut the terminal wires as needed at the jointed connectors.

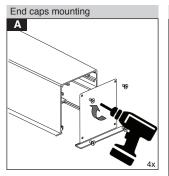


Consider 1mm space between housing profile and diffuser in every 3m lumianire length



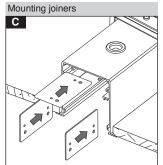
Gear tray placement as a sample in fluorescent models with diffuser


2

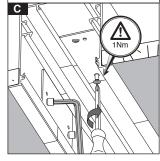


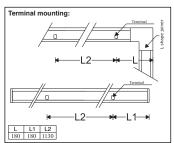
Mounting brackets

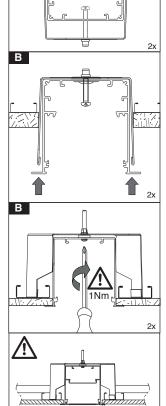
В



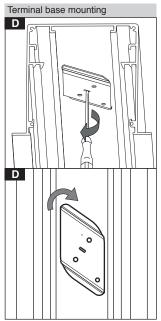


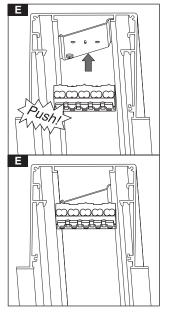


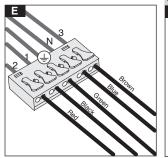


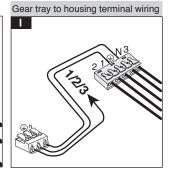


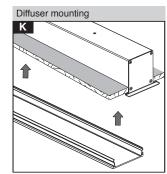
0-5 mm

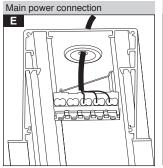


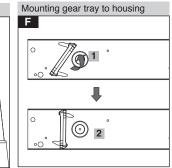


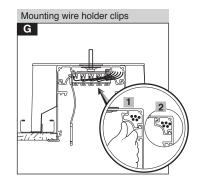


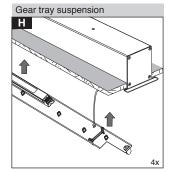








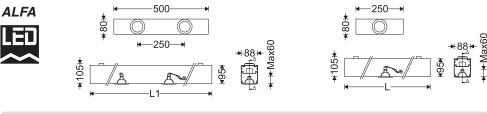




3 4

NOVATRON ALFA 2

5



Use 220-240V LED lamp suitable for Gu10 lamp holder.

