

Mounting Height max: 15 m $Cx. S = 0.057 m^2$

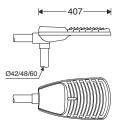


Instruction for Installation and Utilization of **HELIUS M**

G314PJ45 G314PJ45 Ø42 mm Ø42 mm



Cat. No.	W (kg)
M314MU3LED67	7.4
M314MU4LED77	7.4
M314MU4LED97	7.7



Megalite www.megalite.com info@megalite.com



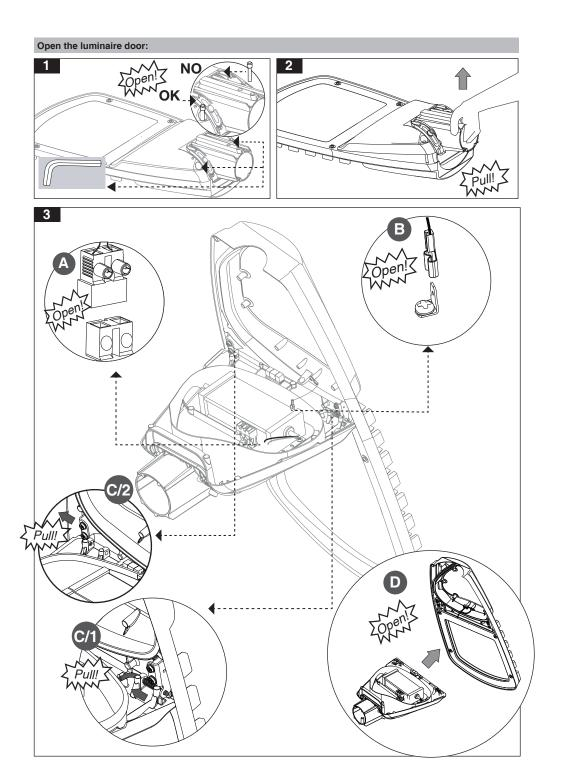
- 1- For proper utilization of this product and safety, it is mandatory to closely comply with the directions and notes in this instruction and guide.
- 2- Earth connection as provided is mandatory.
- 3- Do not directly touch or impact LED module.
 4- Do not stare at LED light source.

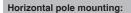
 - 5- The light source contained in this luminaire shall only be replaced by the manufacturer or his service agent or a similar qualified person. Always switch off the power prior to installa-tion, maintenance or repair activities.

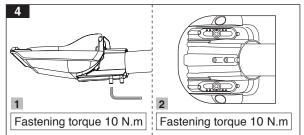
No. Minutes: CM-94-452 Doc. No.W-CM011/01

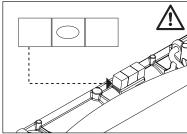
Execution Date: 05/09/2015

Tracking Code: eorg-501229



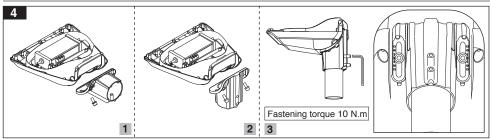






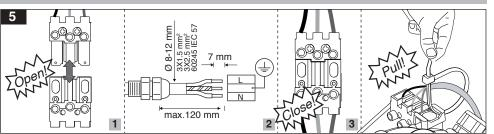
⚠ Up to ±15 degrees angle adjustment, Bubble level feature to precisely align luminaire with horizontal plane

Vertical pole mounting:



↑ Up to ±15 degrees angle adjustment

Electrical connections:



Close the luminaire door:

