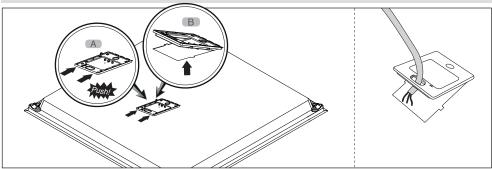
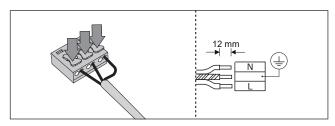
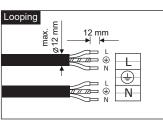
Electrical connection:







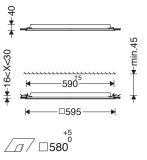


Instruction for installation and utilization of *BRILLIANCE* Recessed Low UGR Luminaire (60x60)

www.megalite.com info@megalite.com







M635SD...+GDMRC21-Bracket





- 1- For safety and proper utilization of this product, it is mandatory to closely comply with the directions in this instruction/maintenance guide.
- 2- Earth connection as provided is mandatory.
- 3- Do not stare at LED light source.
- 4- When various power loads exist, a separate switchboard including all protective equipment should be considered for the lighting system.
- 5- During any construction process such as welding, etc., make sure that the luminaires are switched off or a stabilizer is used to prevent power disturbances leading to serious damage to the drivers or other electrical components.
- 6- Do not directly touch or impact LED module.
- 7- Serious damage in electrical components will be caused by applying inappropriate voltage.

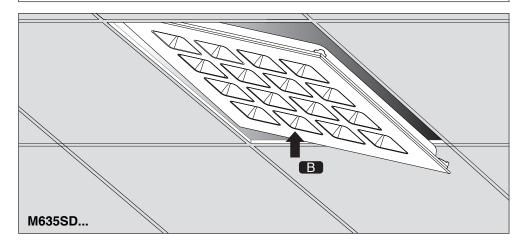
No. Minutes: CM-94-452

Doc. No.W-CM011/01

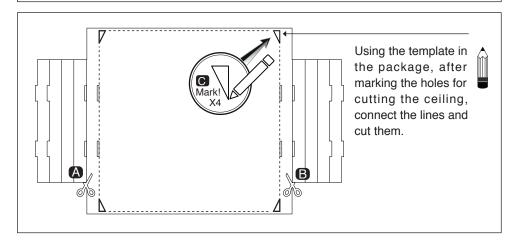
Execution Date: 05/09/2015

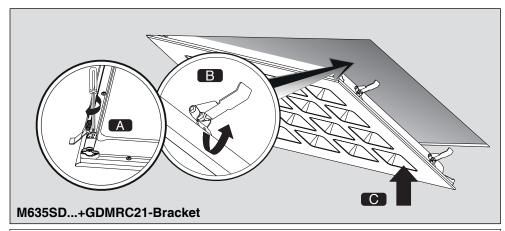
Tracking Code: TM-10102

Mounting the panel in exposed T-grid false ceiling



Mounting the LED panel in gypsum false ceiling





Installation accessories are used for integrated ceiling

